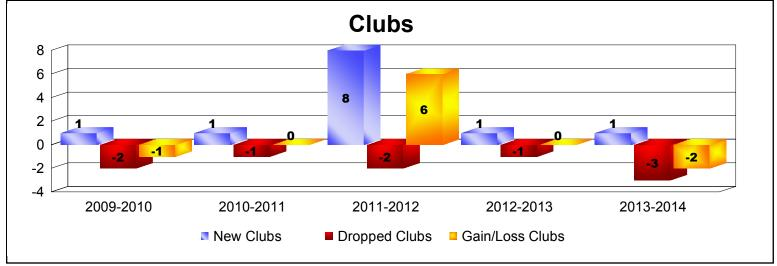
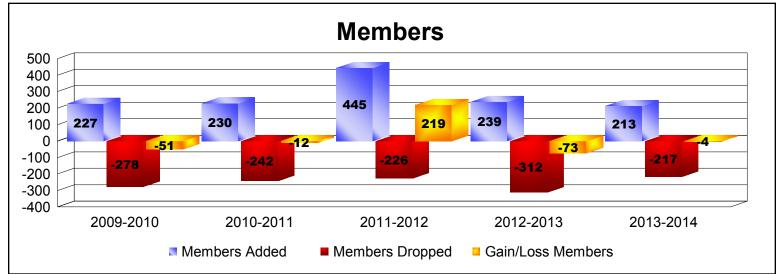
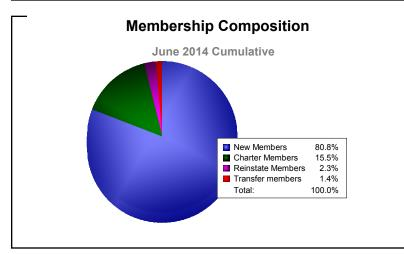
District 308 B2

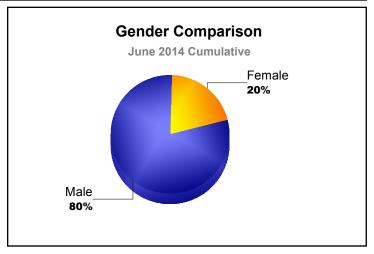
As of June 2014 Cumulative

Year	New Clubs	Dropped Clubs	Gain/ Loss Clubs	New Members	Charter Members	Reinstate Members	Transfer Members	Total Member Added	Total Members Dropped	Gain/ Loss Members
2009-2010	1	-2	-1	169	23	19	16	227	-278	-51
2010-2011	1	-1	0	176	20	26	8	230	-242	-12
2011-2012	8	-2	6	247	176	9	13	445	-226	219
2012-2013	1	-1	0	173	27	29	10	239	-312	-73
2013-2014	1	-3	-2	172	33	5	3	213	-217	-4
Average	2	-2	1	187	56	18	10	271	-255	16









MBR0065 Page 1 of 1 9/2/2014 12:30:16PM